

ALX-8D

DIGITALLY STEERABLE COLUMN ARRAY

TECHNICAL DATA SHEET



PRODUCT SUMMARY

In the most challenging acoustical environments – whether in vast modern passenger terminals, or traditional houses of worship – AtlasIED Aimline loudspeakers precisely control directivity in the vertical axis, resulting in optimal coverage and the best possible direct-to-reverberant ratio, for enhanced intelligibility. Acoustic output is precisely aimed where it needs to be delivered, to the audience, significantly reducing reflections from hard surfaces.

The AtlasIED ALX-D range comprises digitally steerable, multichannel array loudspeaker systems for the commercial installation market. Designed for applications with problematic acoustics, the combination of advanced steering algorithms, powerful DSP, and efficient amplification gives the system designer a unique set of tools for controlling sound in large, acoustically challenging, highly reverberant spaces.

With IP connectivity and Dante as standard, ALX-D negates the need for cumbersome external interfaces and network bridges normally associated with existing digital beam steering offerings. Each transducer has its own DSP and amplifier channel resulting in the ability to tailor beams in very granular increments and allow acute steering capability. To further optimize venue coverage and performance, the acoustic center can be adjusted over the entirety of the column length, and independent split beams can be deployed if necessary.

Each of the seven ALX-D models are made up of identical modules to create arrays of up to 5m (16ft) in length. This avoids the need to ship and receive long columns.

The software is fully integrated allowing real time control, telemetry, and beam steering optimization, all in a single software package. All configuration and addressing functions are fully automatic. Interoperability with AtlasIED GCK advanced notification application software allows the ALX-D series to integrate as part of the AtlasIED GLOBALCOM ecosystem.

For applications where critical messaging is paramount, we must provide the features required to meet worldwide legislative and safety standards. AtlasIED Aimline Series is designed for use in emergency sound systems, providing the most resolute telemetry and protection of any digital beam-steering product. Very clear and intelligible messages are critical; it is vitally important that the message is clearly understood the first time, for both instructional and emergency scenarios in public buildings and transportation hubs.

The diminutive narrow cabinet and discreet mounting hardware will seamlessly blend into the most architecturally sensitive spaces, inside or outside.

KEY FEATURES

- Integrated cutting-edge DSP, network control and amplification
- · Architecturally friendly Compact slender enclosure
- · Superior intelligibility in complex acoustical environments
- · Scalable & modular
- · Very even SPL distribution over large areas
- · Each driver has dedicated amplifier / DSP channels
- IP network (no cumbersome external interfaces)
- · Dante, AES / EBU, Analog as standard
- · Multibeam capability
- · Real-time control with integrated steering and control software
- · Instantaneous upload of steering coefficients
- · Extremely low latency
- · Adjustable acoustic center of beams
- · Full diagnostics and reporting
- Interoperability with AtlasIED GCK Advanced Notification Application Software
- · 24 Presets
- Fewer installation / maintenance points than conventional distributed systems
- · External control via UDP commands
- Corrosion free aluminum construction
- · IP64 (optional)

APPLICATIONS

- Transportation hubs
- · Traditional houses of worship
- Museums
- · Retail spaces and concourses
- · Government buildings
- Lecture theatres
- Conference facilities
- · Hotel ballrooms
- Corporate HQ atria







TECHNICAL DATA SHEET

AUDIO SPECIFICATIONS / PERFORMANCE

	ALX-8D
Configuration	
Configuration	Full Range
Frequency response	100Hz - 18kHz 94 dB @ 30 m
Audio Inputs	2 x Dante® / AES67 / 2 x analog line / 2 x AES / EBU
Sensitivity	15dBu RMS for rated output, analog
Low frequency beam control limit	800Hz
Amplifier	8 x PWM class-D 8 x DSP Channels
Transducers	8 x 4* Neodymium, full range. Coated NRSC fiberglass membrane
Beam steering	Multibeam Capability
Typical throw	65ft / 20m
Dispersion horizontal	120° (- 6dB @ 1kHz - 8kHz)
Vertical opening angle	5° - 40° (digitally variable)
Vertical steering	+40° to -40° (digitally variable)
DSP	96kHz / 24 bit 1.8ms latency
DSP functions	24 presets switchable via GPIO UDP, 10 Band IIR Filter, FIR Filter, dynamic EQ, limiter, gain, delay, status display surveillance, automatically cascading
Control	IP-based network, configurable
External control	UDP commands, 2 x GPIO
Enclosure	Aluminum (powder coated)
Environmental	IP64 (optional)
Color	RAL 9016 standard (white) all RAL colors available as an option
Net Weight	21.12 lbs (9.6kg)
Dimensions	H x W x D: 31.8" x 4.7" x 6.6" (812 x 119 x 167mm)
Power supply	94 – 264V

(CONTINUES ON NEXT PAGE)







TECHNICAL DATA SHEET

AUDIO SPECIFICATIONS / PERFORMANCE (CONTINUED)

POWER SUPPLY SPECIFICATIONS	
POWER CONSUMPTION (STIPA NOISE AS STIMUL	
TOWER CONCOME TION (OTH A NOICE AC CTIMOL	
FULL POWER, SIGNAL OVER-RIDING INTERNAL LI	MITERS
Power consumption (W)	58
Current Draw (A) 115 Vac	0.5
Current Draw (A) 230 Vac	0.25
1/3 Full Power (-9dB)	
Power consumption (W)	42
Current Draw (A) 115 Vac	0.36
Current Draw (A) 230 Vac	0.18
1/8 Full Power (-18dB)	
Power consumption (W)	35
Current Draw (A) 115 Vac	0.3
Current Draw (A) 230 Vac	0.15
ldling	
Power consumption (W)	32
Current Draw (A) 115 Vac	0.28
Current Draw (A) 230 Vac	0.14
In Rush	
Current Draw (A) 115 Vac	0.62
Current Draw (A) 230 Vac	0.31
Power Save Mode	
Power consumption (W)	25
Current Draw (A) 115 Vac	0.22
Current Draw (A) 230 Vac	0.11

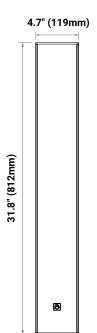


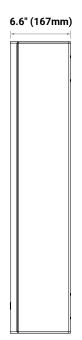


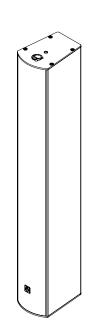
TECHNICAL DATA SHEET

DIMENSIONAL DRAWINGS

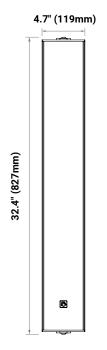


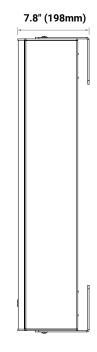


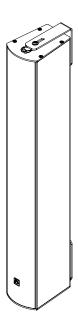
















TECHNICAL DATA SHEET

ARCHITECT AND ENGINEER SPECS

The loudspeaker shall be a self-contained, steerable, column array system, comprised of eight 4-inch NRSC coated cone drivers, eight DSP channels, and eight class D amplifier channels.

Audio inputs shall consist of 2 x Dante® / AES67 / 2 x analog line / 2 x AES / EBU.

Horizontal coverage shall be 120°. Vertical coverage shall be variable between 5° and 40° and vertical steering ±40° in 1° increments. Dual beam capability.

Performance specifications shall be as follows: frequency response, 100Hz - 18kHz $\pm 3 dB;$ low frequency beam control limit @ 800Hz; maximum SPL, 97dB @ 30m.

Onboard processing shall include 24 presets switchable via GPIO UDP, 10 Band IIR filters, FIR Filter, dynamic EQ, limiter, gain, delay, status display surveillance, automatically cascading.

Control shall be a configurable IP-based network. External control via UDP commands and 2 x GPIO.

The loudspeaker shall provide interoperability with AtlasIED GCK advanced notification application software as part of the AtlasIED Globalcom ecosystem.

Power requirements shall be nominal 100, 110, or 230V AC line current at 50 to 60Hz. The UL and CE operating voltage range shall be 94-264V AC.

Loudspeaker components shall be mounted in an extruded aluminum enclosure available in white, as well as custom colors. Dimensions shall be $H \times W \times D$: 31.8" \times 4.7" \times 6.6" (812 \times 119 \times 167mm).

The loudspeaker shall be the ALX-8D.

